Read Music Notes Fast: Level Up with My Unique Method to Read Music Notes Like Names of Friends

Music is a universal language that speaks to the soul. But for many aspiring musicians, the initial hurdle of reading music notes can seem daunting. Fret not! With the right approach and a bit of practice, you can unlock the secrets of music notation and transform those mysterious symbols into familiar friends.

Mastering the Staff

The musical staff is the foundation of music notation. It consists of five horizontal lines and four spaces, each representing a different musical pitch. The lines and spaces are numbered from bottom to top, starting with as line 1 and the bottom space as space 1.



Read Music Notes Fast Level 1 - My Unique Method - Read Music Notes like Names of People: Music Theory

by Rosa Suen

★ ★ ★ ★ ★ 4.2 out of 5 Language : English File size : 1860 KB Text-to-Speech : Enabled Screen Reader : Supported Enhanced typesetting: Enabled Word Wise : Enabled Print length : 81 pages : Enabled Lending



To simplify the staff, imagine it as a ladder with rungs. The lines are the rungs, and the spaces are the gaps between them. Each rung and gap corresponds to a specific musical note.

Meet the Clefs

Clefs are symbols placed at the beginning of the staff that indicate which line represents the note C. There are two primary clefs used in music notation:

- Treble Clef: This clef looks like a curly "G" and is placed on the second line of the staff, indicating that the line represents the note G above Middle C.
- 2. **Bass Clef:** This clef resembles an upside-down "F" and is placed on the fourth line of the staff, indicating that the line represents the note F below Middle C.

Note Names: The Alphabet of Music

Musical notes are named after the alphabet, with the letters A, B, C, D, E, F, and G serving as the foundation. These notes are arranged sequentially on the staff, ascending from bottom to top.

To assign a note to a specific line or space, simply match the letter name of the note to the corresponding line or space number on the staff. For example, the note C is placed on line 1, and the note A is placed on space 1.

Unique Method: Names of Friends

Here's a unique and memorable method to associate note names with familiar names:

1. Treble Clef:

- **Line 1:** C Carl
- Line 2: D Dave
- Line 3: E Emily
- Space 1: F Frank
- **Line 4:** G Gary

2. Bass Clef:

- Line 1: G George
- Line 2: B Ben
- Line 3: D David
- Space 1: A Amber
- Line 4: E Edward

Practice, Practice, Practice

As with any skill, reading music notes effectively requires consistent practice. Here are some tips to accelerate your progress:

- Use flash cards: Create flashcards with a note name on one side and its corresponding line or space on the other.
- Play along with songs: Find simple songs with familiar melodies and try to identify the notes as you listen.

 Online games and apps: Leverage interactive online games and apps that make learning music notes fun and engaging.

Benefits of Reading Music Notes Fast


Mastering the ability to read music notes quickly unlocks numerous benefits for musicians:

- Enhanced sight-reading skills: Fast note recognition improves your ability to read and perform music at first sight.
- Improved accuracy: Accurate note reading ensures that you play the correct pitches, leading to better musicality.
- Greater musical expression: Understanding the notes allows you to interpret and express the composer's intentions more effectively.
- Enhanced communication: Music notation serves as a universal language for musicians, enabling collaboration and communication across cultures.

Learning to read music notes like names of friends is a transformative skill that empowers musicians of all levels. With the right approach, consistent practice, and a bit of ingenuity, you can break down the barriers of music notation and unlock the boundless joy of musical expression.

Remember, the journey of mastering music notes is not a race but a beautiful musical adventure. Enjoy the process, savor the moments of discovery, and let the music guide you.


Read Music Notes Fast Level 1 - My Unique Method - Read Music Notes like Names of People: Music Theory



by Rosa Suen


★ ★ ★ ★ 4.2 out of 5 Language : English File size : 1860 KB Text-to-Speech : Enabled Screen Reader : Supported Enhanced typesetting: Enabled Word Wise : Enabled Print length : 81 pages : Enabled Lending





Analyzing Sensory Data With Chapman Hall Crc The Series: A Comprehensive Guide

Sensory data analysis is a critical aspect of sensory science and product development. It involves the collection, processing, and interpretation...



Spiritual Minded: A Daily Devotion for the Hip Hop Generation

Spiritual Minded is a daily devotion for the hip hop generation. It is a collection of 365 devotions that are written in a hip hop style and...