Waffle Print: An Appalachian Trail Signature

Amidst the rugged peaks and verdant valleys of the storied Appalachian Trail, a unique and captivating phenomenon weaves its way through the landscape: waffle print. This intricate pattern, etched into the trail's surface, has become synonymous with the iconic long-distance footpath, a testament to its rich history and the countless hikers who have traversed its winding paths.

Origins of Waffle Print



Waffle Print: On the Appalachian Trail by Bernard Martoïa

★ ★ ★ ★ 4.9 out of 5 Language : English File size : 4847 KB Text-to-Speech : Enabled Screen Reader : Supported Enhanced typesetting: Enabled Word Wise : Enabled Print length : 103 pages Lending : Enabled Paperback : 284 pages

Item Weight

Dimensions : 6 x 0.64 x 9 inches



: 13.4 ounces

The distinctive waffle print originates from the Appalachian Trail's early days. In the 1930s, as the trail was being blazed and maintained by the Civilian Conservation Corps, workers employed a novel technique to enhance its durability and safety. They utilized a waffle iron-like contraption,

known as a "waffle press," to emboss the trail's surface with a waffle-like pattern.

The waffle press was a heavy metal device with two ribbed plates. Workers would place it over a section of newly graded trail and press it down, creating the waffle-like indentations. This process served two primary purposes: it compacted the trail's surface, making it more resistant to erosion, and it provided hikers with a more stable and secure footing, especially in wet or icy conditions.

Significance and Evolution

Over the decades, waffle print has become an integral part of the Appalachian Trail's identity. It not only enhances the safety and accessibility of the trail but also serves as a constant reminder of its storied past. Many hikers relish the unique tactile experience of walking on waffle print, feeling a connection to the countless predecessors who have journeyed along the same path.

As the trail has evolved and expanded, so too has waffle print. In some sections, waffle print remains a prominent feature, while in others, it has been gradually worn away by the passage of time and the elements. However, its significance as a defining characteristic of the Appalachian Trail endures.

Maintenance and Preservation


Maintaining and preserving waffle print is an ongoing endeavor undertaken by the Appalachian Trail Conservancy and countless volunteers. Trail crews regularly inspect and repair sections of waffle print, ensuring that it remains safe and accessible for hikers. In some cases, new sections of waffle print are created to replace damaged or eroded areas.

Preserving waffle print is not only important for historical and aesthetic reasons but also for its practical benefits. Waffle print helps to prevent soil erosion, stabilize the trail surface, and improve drainage, making it more resilient to the forces of nature.

Waffle Print: A Symbol of Resilience and Connection

The waffle print on the Appalachian Trail is more than just a surface feature; it is a symbol of the trail's resilience, history, and the shared experiences of its countless hikers. Each waffle print tells a story of human endeavor, perseverance, and the enduring power of nature. It serves as a reminder that even the most arduous journeys can be made bearable by the beauty and camaraderie found along the way.

As hikers traverse the Appalachian Trail, they will encounter countless waffle prints. Each one is an invitation to reflect on the trail's rich history, appreciate its enduring beauty, and connect with the community of hikers who have come before them. Waffle print is not just a trail feature; it is a testament to the enduring spirit of the Appalachian Trail and the countless individuals who have made it a beloved destination for adventure and self-discovery.




Waffle Print: On the Appalachian Trail by Bernard Martoïa

★★★★★ 4.9 out of 5
Language : English
File size : 4847 KB
Text-to-Speech : Enabled
Screen Reader : Supported

Enhanced typesetting: Enabled
Word Wise : Enabled
Print length : 103 pages
Lending : Enabled
Paperback : 284 pages
Item Weight : 13.4 ounces


Dimensions : 6 x 0.64 x 9 inches





Analyzing Sensory Data With Chapman Hall Crc The Series: A Comprehensive Guide

Sensory data analysis is a critical aspect of sensory science and product development. It involves the collection, processing, and interpretation...



Spiritual Minded: A Daily Devotion for the Hip Hop Generation

Spiritual Minded is a daily devotion for the hip hop generation. It is a collection of 365 devotions that are written in a hip hop style and...